ELFIN SOFA



Scillavello

Designer Elfin Sofa

SCHIAVELLO DESIGN STUDIO


Led by Design and Marketing Director Anton
Schiavello, the Schiavello Design Studio is made
up of a number of multi-disciplinary designers and
makers with expertise in industrial design, fashion
design, engineering and medical design. With varying
strengths and specialties, the team collectively
shares experiences from in and around the furniture
industry and brings its expertise to newly developed
Schiavello products.

Maintaining thoughtful, innovative and research-driven outlooks on design trends, the Schiavello Design Studio has been the driving force behind a number of the company's most successful designs. Some of the team's most notable concepts include Krossi in 2013 – the first and only Australian made and designed sit/stand desk – and the pioneering Climate workplace system in 2010, which is still one of the most malleable products of its kind. In addition, the studio continues to develop Schiavello's furniture offering, catering to changing typology trends, business and people needs and technology requirements, while maintaining product quality, longevity, effortless visual appeal and environmental sustainability.





Schiavello Elfin Sofa



The minimal, modern design of Elfin complements any interior palette or style, resulting in a sofa that is timeless and adaptable to change. Its refined and linear aesthetic carries right through to the tall, slender legs, giving the design an airy, floating sensibility. Elfin combines the comfort of a

large lounge with the footprint of a small sofa. Its lightweight nature allows it to easily be transported and shifted, responding and adapting effortlessly to the ever changing modern lifestyle. In addition, its tall legs have been designed to allow a vacuum to pass underneath for easy cleaning.





ColourLab Elfin Sofa


ColourLab

Schiavello's innovative ColourLab brings a considered and cohesive palette of finishes to working and living spaces. Curated by Giulio Ridolfo and developed by Schiavello, the palette beautifully balances colour, texture and layering across a variety of materials.

CATEGORY 0 Focus, Smart & Urban

FABRIC

FOCUS / Category 0




SMART / Category 0



URBAN / Category 0





CATEGORY 2
Revive 1, Revive 2
& Umami
CATEGORY 3

CATEGORY 1

Messenger & Metric

CATEGORY 2

Field & Mode

MESSENGER / Category 1




METRIC / Category 1



FIELD / Category 2



MODE / Category 2



REVIVE 1 / Category 2



REVIVE 2 / Category 2



UMAMI / Category 2



CLARA 2 / Category 3




CATEGORY 3

Maple, Recheck, Remix 2 & Rime


MAPLE / Category 3



RECHECK / Category 3



REMIX 2 / Category 3




RIME / Category 3




CATEGORY 3
Foss
CATEGORY 4
Divina MD &

Hallingdal 65


FOSS / Category 3



DIVINA MD / Category 4



HALLINGDAL 65 / Category 4




ColourLab Elfin Sofa

CATEGORY 4
Steelcut Trio 3
CATEGORY 5
Coda 2 & Harald 3

STEELCUT TRIO 3 / Category 4



CODA 2 / Category 5



HARALD 3 / Category 5



LEATHER

CATEGORY 1
Primo

CATEGORY 2

Casa

CATEGORY 3

Panorama

CATEGORY 4

Ascona & Savannah





Black

CASA / Category 2



15 — 16

PANORAMA / Category 3



ASCONA / Category 4



SAVANNAH / Category 4



ColourLab Elfin Sofa 17 — 18

Legs

TIMBER NATURAL

Species



Applied finishes



TIMBER PAINT



TIMBER WASH



FINISH

- Satin
- ‡ Texture

METAL POWDER COAT

METAL POWDER COAT / Category 1



METAL POWDER COAT / Category 2



METAL POWDER COAT / Category 3

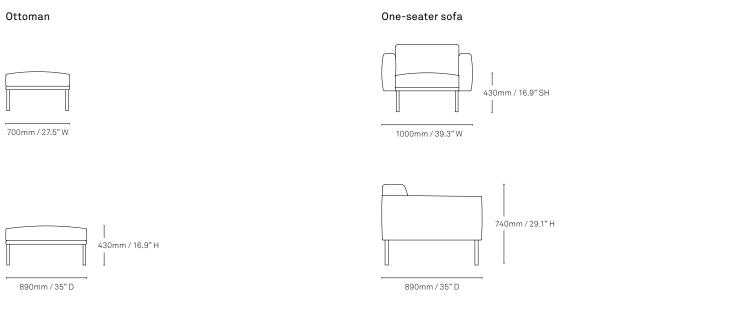




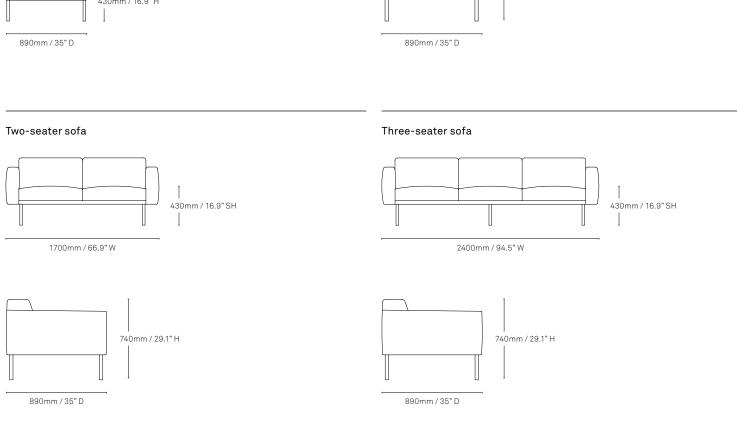
21 — 22

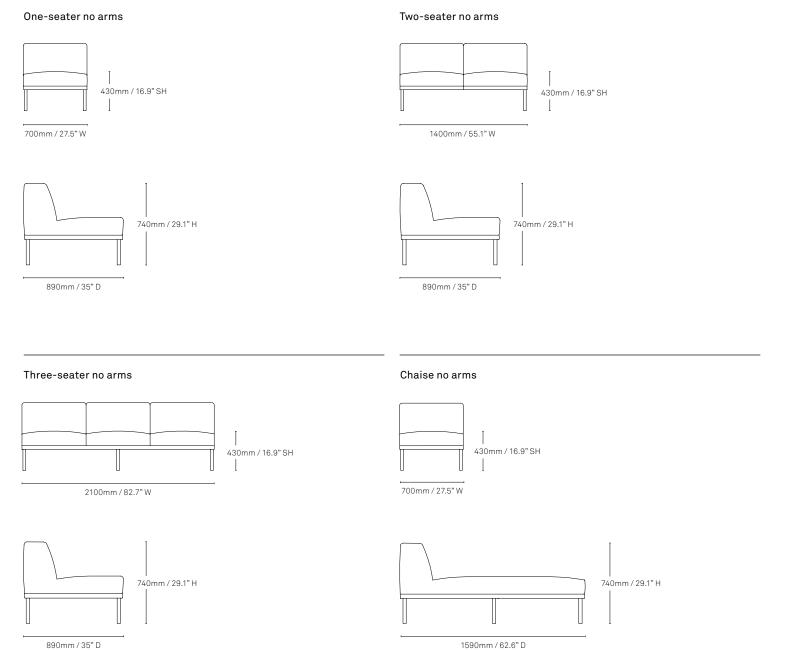
Configurations

With its easy linking system, Elfin can shape shift into an individual, two or three-seater lounge, with the addition of a series of chaise and ottoman options. The collection is available with or without arms to pass between formal and casual settings, adapting to suit an array of environments.

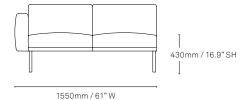


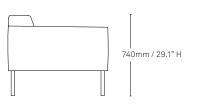
Elfin Sofa



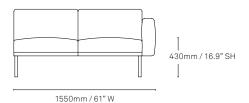


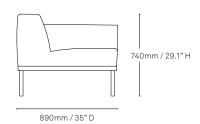
Two-seater left arm





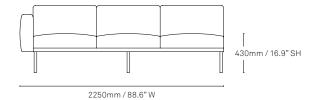
Two-seater right arm

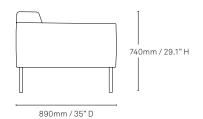




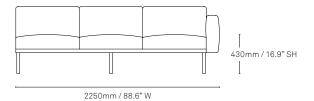
Three-seater left arm

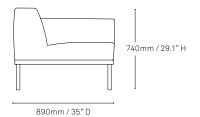
890mm / 35" D



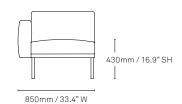


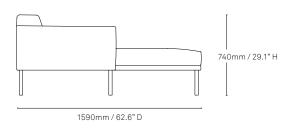
Three-seater right arm



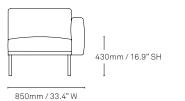


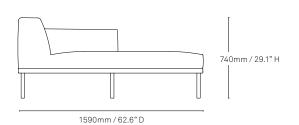
Chaise left arm



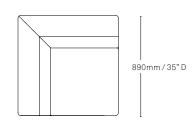


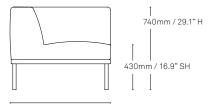
Chaise right arm





Corner no arms





890mm / 35" W



Ecology and sustainability

Schiavello's most important commitment to sustainability is the company-wide Environmental Management System under ISO 14001. The environmental design principles realised means we design for the environment, focusing on efficient energy use and minimum emissions, longevity and durability, re-use and recycling of our products.

Our principles of ME WE (Materials, Energy, Waste Emissions) give us a simple way to think about how our operations impact the environment.

Printed on an Australian made paper stock that is PEFC Certified and made from elemental chlorine-free bleached pulp sourced from sustainably managed forests and noncontroversial sources. It is manufactured by an ISO 14001 certified mill using renewable energy sources.



About Schiavello

Schiavello is a multi-disciplinary company dedicated to developing intelligent, inspiring, ecological and resilient solutions for the office, the home and public spaces.

Schiavello's concepts and products are developed in Australia by applying a design process that brings together the company's core design principles and engineering with the creativity of local and international designers.

The Schiavello head office and world-class manufacturing facilities are integral to our continually developing rich tapestry of knowledge. This knowledge ultimately assists us in informing the right solutions and tools for each organisation's needs and people, allowing us to consistently achieve our philosophy that 'Anything is possible'.

To find a Schiavello showroom or partner in your area, please visit **schiavellofurniture.com/find-us**

All intellectual property rights and copyrights are reserved. Nothing contained in this brochure may be reproduced without written permission. Schiavello Group Pty Ltd reserves the right to change any or all details without prior notice. All dimensions stated within this document are nominal and/or approximate only and subject to variation.

SCH/C60D-C

